# **MIA-15**

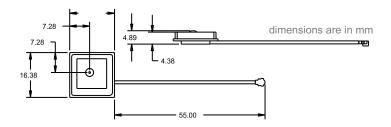
# Embedded Active GPS Antenna 15 mm

# **Description**

This is a high performance antenna designed for embedded applications. It is ideal for GPS handhelds, PDAs and tracking devices. The compact size and lightweight features make it perfect for various commercial and industrial applications. With a low noise figure and high-linearity LNA, this antenna is the ideal solution for the most extreme and demanding applications where reliable satellite reception and high accuracy are required. The interface connector is available in U.FL or other.

# **Mechanical Specifications**

Parameter	Design Specifications
RF connector	U.FL or other



## **Electrical Specifications**

76X76 mm ground plane

Parameter	Design Specifications
Frequency	1575.42 MHz
Polarization	RHCP
Antenna element peak gain	4 dBic
DC voltage	2.5 to 3.5 V
DC current	4 mA @ 2.5 V / 7 mA @ 3.5 V
Bandwidth (-1dB)	10 MHz
LNA network gain	16 dB @ 2.5 V / 16 dB @ 5 V
Axial ratio	1.5 dB (typical) / 2.5 dB (max)
VSWR	1.3 (max)
Impedance	50 Ohm
Operating temp.	from -40°C to 85°C



Image does not reflect the actual size of the antenna

#### **Features**

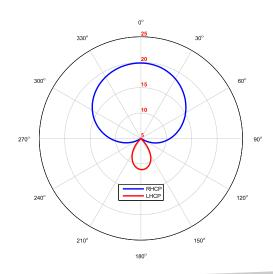
- GPS L1 frequency
- Active LNA circuitry
- Custom connector options
- Low current

### **Applications**

- Vehicle & fleet tracking
- · Embedded applications
- Military & security
- · Asset tracking
- · PDAs and laptops
- · Oil & gas industries
- Navigation devices
- · Law enforcement
- LBS & M2M applications

#### Realized gain plot

Measured at 1575.42 MHz on a 76mmX76mm ground plane (E plane, 2.5 V)





# **MIA-15**

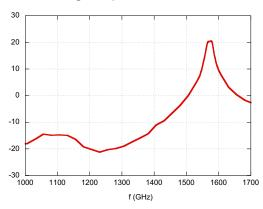
# **Embedded Active GPS Antenna**15 mm

### **LNA** network characteristics

Parameter	Design Specifications
Frequency	1575.42 MHz
DC voltage	2.5 V to 3.5 V
DC current	4 mA @ 2.5 V / 7 mA @ 3.5 V
Noise figure	1.8 dB (max)
VSWR	1.3 (max)
Gain	16 dB @ 2.5 V / 16 dB @ 3.5 V
Input P1dB	-10 dBm @ 2.5 V / -12 dBm @ 3.5 V

# Total system wide band response @ 2.5 V

76X76 mm ground plane



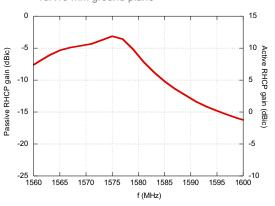
## **Antenna element characteristics**

15X15 mm ground plane

Parameter	Design Specifications
Frequency	1575.42 MHz
Polarization	RHCP
Antenna element gain	-3 dBic
Efficiency	35%
Bandwidth (-1dB)	5 MHz

### Active/Passive gain vs. frequency

15X15 mm ground plane



### **Antenna element characteristics**

76X76 mm ground plane

Parameter	Design Specifications
Frequency	1575.42 MHz
Polarization	RHCP
Antenna element gain	4 dBic
Efficiency	70%
Bandwidth (-1dB)	10 MHz

### Active/Passive gain vs. frequency

76X76 mm ground plane

