Littelfuse

451/453 Series Fuse
















Agency Approvals

AGENCY	AGENCY FILE NUMBER	AMPERE RANGE		
71 .	E10480	6.3A - 15A		
(LR29862	62mA - 15A		
PS	NBK030205-E10480B NBK101105-E184655	1A - 5A 6.3A - 10A		
(II)	E10480	62mA - 5A		

Electrical Characteristics for Series

% of Ampere Rating	Ampere Rating	OpeningTime
100%	100% 1/16 –15 4 hour	
200%	1/16 –10	5 sec., Maximum
200%	12 –15	20 sec., Maximum

Additional Information



Datasheet 451 Series



Datasheet 453 Series



Resources 451 Series



Resources 453 Series



Samples 451 Series



Samples 453 Series

Description

The Nano² SMF Fuse is a very small, Wire-in-Air (WIA) square shape surface mount fuse which is very suitable for the secondary side circuit over-current protection applications and is designed for PCB using surface mount technology.

Features

- Very fast acting
- Small size
- Wide range of current rating available (62mA to 15A)
- Wide operating temperature range
- · Low temperature de-rating
- RoHS compliant
- Halogen Free

Applications

- Notebook PC
- LCD/PDPTV
- LCD monitor
- LCD/PDP panel
- · LCD backlight inverter
- Portable DVD player
- Power supply
- Networking
- PC server
- · Cooling fan system
- Storage system

- Telecom system
- Wireless basestation
- White goods
- Game console
- Office Automation equipment
- Battery charging circuit protection
- Industrial equipment
- Medical equipment
- Automotive

Surface Mount Fuses $NAN0^{2}$ > Very Fast-Acting > 451/453 Series

Electrical Specifications by Item

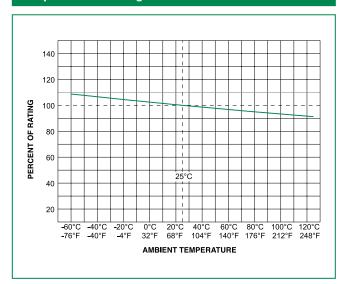
Ampere	Max	lution of	Nominal Cold	Nominal	Agency Approvals				
Rating (A)	Amp Code	Voltage Rating (V)	ating Rating Resist		Melting I²t (A²sec)	<i>''</i>	(3)	PS E	(Î)
0.062	.062	125		5.5000	0.00019		Х		Х
0.080	.080	125		4.0500	0.00033		х		Х
0.100	.100	125		3.1000	0.00138		Х		X
0.125	.125	125		1.7000	0.00286		Х		X
0.160	.160	125		1.2157	0.0048		X		X
0.200	.200	125		0.8372	0.0089		X		X
0.250	.250	125		0.5765	0.0158		Х		X
0.315	.315	125	50 amperes @125VAC/VDC	0.3918	0.0311		×		X
0.375	.375	125	300 amperes @32VDC	0.6100	0.0425		Х		X
0.400	.400	125	PSE: 100 amperes @100VAC	0.5600	0.0484		х		X
0.500	.500	125		0.4200	0.0795		Х		X
0.630	.630	125		0.3050	0.143		Х		Х
0.750	.750	125		0.2450	0.185		X		X
0.800	.800	125		0.2120	0.271		Х		Х
1.00	001.	125		0.1530	0.459		X	Х	X
1.25	1.25	125		0.0780	0.664		×	Х	X
1.50	01.5	125		0.0630	0.853		Х	X	X
1.60	01.6	125		0.0580	1.060		Х	X	X
2.00	002.	125		0.0367	0.530		Х	X	Х
2.50	02.5	125		0.0286	1.029		X	X	Х
3.00	003.	125	50 amperes @125VAC/VDC 1000 amperes @75VDC	0.0227	1.650		X	X	Х
3.15	3.15	125	300 amperes @32VDC	0.0215	1.920		Х	X	Х
3.50	03.5	125	PSE: 100 amperes @100VAC	0.0200	2.469		X	X	Х
4.00	004.	125		0.0160	3.152		Х	X	Х
5.00	005.	125		0.0125	5.566		Х	X	Х
6.30	06.3	125	50 amperes @125VAC/VDC	0.0096	9.170	×	×	X	
7.00	007.	125	300 amperes @32VDC	0.0090	10.32	×	x	X	
8.00	008.	125	PSE: 100 amperes @100VAC	0.0077	20.23	×	×	X	
10.0	010.	125	35 amperes @125 VAC/ 50 amperes @125 VDC 300 amperes @32 VDC PSE: 100 amperes @100VAC	0.0056	26.46	x	х	х	
12.0	012.	65	50 amperes @65 VAC/VDC	0.0049	47.97	х	×		
15.0	015.	65	300 amperes @24 VDC	0.0037	97.82	х	х		

Notes:

- l²t calculated at 8ms. - Resistance is measured at 10% of rated current, 25°C



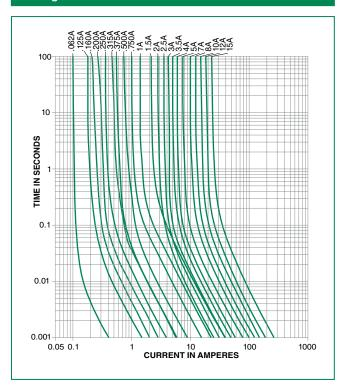
Temperature Rerating Curve



Note:

1. Derating depicted in this curve is in addition to the standard derating of 25% for continuous operation.

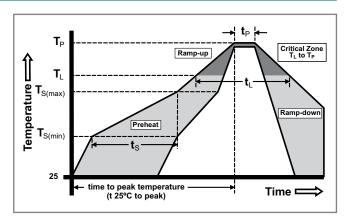
Average Time Current Curves



Soldering Parameters

Reflow Co	ndition	Pb – Free assembly	
	-Temperature Min (T _{s(min)})	150°C	
Pre Heat	-Temperature Max (T _{s(max)})	200°C	
	-Time (Min to Max) (t _s)	60 – 120 secs	
Average ra	amp up rate (LiquidusTemp k	5°C/second max.	
T _{S(max)} to T	_L - Ramp-up Rate	5°C/second max.	
Reflow	-Temperature (T _L) (Liquidus)	217°C	
nellow	-Temperature (t _L)	60 - 90 seconds	
PeakTemp	perature (T _P)	260 ^{+0/–5} °C	
Time within 5°C of actual peak Temperature (t _p)		20 – 40 seconds	
Ramp-dov	vn Rate	5°C/second max.	
Time 25°C	to peakTemperature (T _P)	8 minutes max.	
Do not exc	ceed	260°C	

	260°C Peak
Wave Soldering Parameters	Temperature,
	10 seconds max.



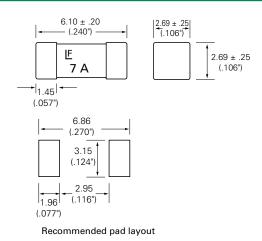
Surface Mount FusesNANO^{2®} > Very Fast-Acting > 451/453 Series

Product Characteristics


Materials	Body: Ceramic Terminations: Gold-Plated Caps / Sn-dipped Silver Plated Caps (451 RoHS/HF series) SnPb Plated Caps (for 451 Non-RoHS series, 375mA-15A)		
	Silver-plated Caps (451MR RoHS ratings below 375mA and 453 RoHS Series)		
Product Marking	Brand, Ampere Rating		
Operating Temperature	−55°C to 125°C		
Moisture Sensitivity Level	Level 1, J-STD-020C		
Solderability	MIL-STD-202, Method 208		
Insulation Resistance (after Opening)	MIL-STD-202, Method 302, Test Condition A (10,000 ohms minimum)		

Thermal Shock	MIL-STD-202, Method 107, Test Condition B, 5 cycles, -65°C / +125°C, 15 minutes @ each extreme	
Mechanical Shock	MIL-STD-202, Method 213, Test I: Deenergized. 100G's pk amplitude, sawtooth wave 6ms duration, 3 cycles XYZ+xyz = 18 shocks	
Vibration	MIL-STD-202, Method 201: 0.03" amplitude, 10-55 Hz in 1 min. 2hrs each XYZ=6hrs	
Moisture Resistance	MIL-STD-202, Method 106, 10 cycles	
Salt Spray	MIL-STD-202, Method 101, Test Condition B (48hrs)	
Resistance to Soldering Heat	MIL-STD-202, Method 210, Test condition B (10 sec at 260°C)	

Dimensions



Part Numbering System



NOTE: "L" suffix applies to 451 series only

- 451 series may be ordered as either "RoHS and HF" ("L" suffix) or non-RoHS (no suffix) version.
- 453 series is available only as RoHS compliant version and does not require "L" suffix. Please do not include "L" suffix within 453 series ordering instructions.

Packaging

Packaging Option	Packaging Specification	Quantity	Quantity & Packaging Code
12mm Tape and Reel	EIA RS-481-2 (IEC 286, part 3)	5000	NR
12mm Tape and Reel	EIA RS-481-2 (IEC 286, part 3)	1000	MR